

SuperLife UK pension transfer scheme

Australian Top 20 ETF Fund

Fund update for the quarter ended 31 December 2018

This fund update was first made publicly available on 13 February 2019.

What is the purpose of this update?

This document tells you how the Australian Top 20 ETF Fund has performed and what fees were charged. The document will help you to compare the fund with other funds. Smartshares Limited prepared this update in accordance with the Financial Markets Conduct Act 2013. This information is not audited and may be updated.

Description of this fund

The Australian Top 20 ETF Fund invests in the Smartshares Exchange Traded Funds' Australian Top 20 Fund.

Total value of the fund:	\$86,861
Number of investors in the fund:	3
The date the fund started:	21 September 2015

What are the risks of investing?

Risk indicator for the Australian Top 20 ETF Fund¹



The risk indicator is rated from 1 (low) to 7 (high). The rating reflects how much the value of the fund's assets goes up and down. A higher risk generally means higher potential returns over time, but more ups and downs along the way.

To help you clarify your own attitude to risk, you can seek financial advice or work out your risk profile at <u>www.sorted.org.nz/tools/investor-kickstarter</u>.

Note that even the lowest category does not mean a riskfree investment, and there are other risks that are not captured by this rating.

This risk indicator is not a guarantee of a fund's future performance. The risk indicator is based on the returns data for 5 years to 31 December 2018. While risk indicators are usually relatively stable, they do shift from time to time. The risk indicator will continue to be updated in future fund updates.

Other specific risks

There are other risks that may increase the risk to returns for investors, which are not reflected in the risk indicator. These risks include the risk that changes to the UK's rules for recognised overseas pension schemes (**ROPS**) limit your ability to withdraw your investments or affect the UK tax you pay on your investment. We will not be liable for any loss you may suffer if this happens.

There is also underlying fund tracking risk. In particular, the fund invests in an exchange traded fund, which is designed to track the return on a specific index. Tracking difference may occur when the weighting of each of the financial products included in the index changes, and the fund that tracks the index is not able to exactly match that change. There is a risk that this may result in the fund achieving a return that is lower than the index being tracked by the fund.

See the 'Other Material Information' document on the offer register at

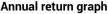
<u>www.disclose-register.companiesoffice.govt.nz</u> for further information about the risks of investing in the SuperLife UK pension transfer scheme.

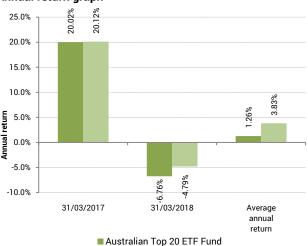
How has the fund performed?

	Past year
Annual return (after deductions for charges and tax)	-7.02%
Annual return (after deductions for charges but before tax)	-5.87%
Market index annual return (reflects no deduction for charges and tax)	-4.78%

The market index annual return is based on the annual return of the S&P/ASX 20 Index (converted to the New Zealand dollar). Additional information about the market index is available in the 'Other Material Information' document on the offer register at

www.disclose-register.companiesoffice.govt.nz.







This shows the return after fund charges and tax for each year ending 31 March since the fund started. The last bar shows the average annual return since the fund started, up to 31 December 2018.

Important: This does not tell you how the fund will perform in the future.

What fees are investors charged?

Investors in the Australian Top 20 ETF Fund are charged fund charges. In the year to 31 March 2018 these were:

	% per annum of fund's net asset value	
Total fund charges	0.60%	
Which are made up of:		
Total management and administration	charges 0.60%	
Including:		
Manager's basic fee	0.30%	
Other management and administration charges	0.30%	
Other charges Do	Dollar amount per investor	
Administration fee	\$60 per annum	

Investors may also be charged individual action fees for specific actions or decisions (for example, for transferring money into the scheme from a UK pension scheme). See the Product Disclosure Statement for the SuperLife UK pension transfer scheme for more information about those fees.

Small differences in fees and charges can have a big impact on your investment over the long term.

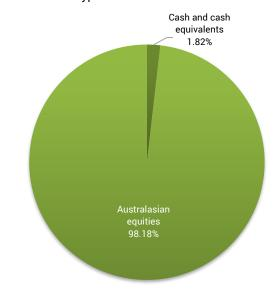
Example of how this applies to an investor

Jess had \$10,000 in the fund and did not make any further contributions. At the end of the year, Jess incurred a loss after fund charges were deducted of -\$702 (that is -7.02% of her initial \$10,000). Jess paid other charges of \$60. This gives Jess a total loss after tax of -\$762 for the year.

What does the fund invest in?

Actual investment mix

This shows the types of assets that the fund invests in.



Target investment mix

This shows the mix of assets that the fund generally intends to invest in.

Asset Category	Target asset mix
Cash and cash equivalents	1.00%
New Zealand fixed interest	-
International fixed interest	-
Australasian equities	99.00%
International equities	-
Listed property	-
Unlisted property	-
Commodities	-
Other	-



Top 10 investments

Name	% of fund's net asset value	Туре	Country	Credit rating (if applicable)
Commonwealth Bank of Australia	14.28%	Australasian equities	Australia	
BHP Billiton Ltd	11.29%	Australasian equities	Australia	
Westpac Banking Corp	9.64%	Australasian equities	Australia	
CSL Ltd	9.39%	Australasian equities	Australia	
ANZ Banking Group Ltd	7.93%	Australasian equities	Australia	
National Australia Bank Ltd	7.37%	Australasian equities	Australia	
Woolworths Ltd	4.33%	Australasian equities	Australia	
Wesfarmers Ltd	4.10%	Australasian equities	Australia	
Macquarie Group Ltd	3.86%	Australasian equities	Australia	
Telstra Corp Ltd	3.80%	Australasian equities	Australia	

The top 10 investments make up 75.99% of the fund's net asset value.

Currency hedging

The fund's foreign currency exposure is not hedged.

Key personnel

This shows the directors and employees who have the most influence on the investment decisions of the fund:

Name	Current position	Time in current position	Previous or other positions	Time in previous / other position
Guy Roulston Elliffe	Director	3 years and 1 month	Corporate Governance Manager - ACC	3 years and 8 months
Mark John Peterson	Director	1 year and 2 months	Chief Executive Officer - NZX	1 year and 11 months
Hugh Duncan Stevens	Chief Executive Officer - Smartshares	10 months	Chief Operating Officer - Implemented Investment Solutions Ltd	2 years and 6 months
Alister John Williams	Director	3 years and 1 month	Investment Manager - Trust Management	3 years and 11 months
Lindsay Megan Wright	Director	6 months	Director - NZX	10 months

Further information

You can also obtain this information, the Product Disclosure Statement for the SuperLife UK pension transfer scheme, and some additional information, from the offer register at <u>www.disclose-register.companiesoffice.govt.nz</u>.

Notes

1 Market index returns (as well as actual returns) have been used to complete the risk indicator, as the fund has not been in existence for 5 years. As a result, the risk indicator may provide a less reliable indicator of the potential future volatility of the fund. The risk indicator for the fund uses 1 year and 9 months of market index returns.